

Overseas Travelers to Virginia 2023





Overseas Visitors





Overseas Traveler Spending

Primary Target Markets





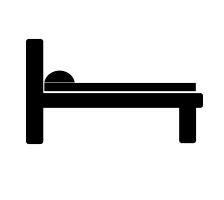




\$1,629 Spending per Visitor per Trip




50% Virginia as a Main Destination



11.3
Average
Length of Stay

Secondary Target Markets










Average number of States visited



51% Virginia as Main Port of Entry



Stayed in Hotels

Spending Categories



Beverages



Shopping



Entertainment/ Recreation







Top Activities



National Parks/ Monuments

Small Towns/ Countryside

Historical

Locations



Art Galleries/ Museums



Fine Dining Parks

Heritage Sites

24% Guided

Tours







Camping/ Hiking



Main **Purpose**





Vacation





Traveler Demographics

\$86,929 Average Household Income

42 Years Median Age

Traveler Occupation

47% Management/ Business/ Science/Arts

14% Management/ Business/ Science/Arts

12% Retired

12% Service Occupations

6% Student

Travel Information Sources

56%

Airline

46%

Personal

Recommendations

Online Travel Agency

12% 7% Travel Agency **Travel Guide** Office

6%

Corporate Travel Department


5 % National/State/ City Travel Office

4% Other

3%


Tour Operator


Travel Parties



Travel with

Family/Relatives







Children